



NOW LEASING

STAGE 1 NOW OPEN

JOIN COLES



488 WARWICK ROAD, YAMANTO, QLD

FAST FACTS



OUTDOOR DINING

1,200m² licensed alfresco

dining precinct with landscaped

gardens & playscape



20,000M² total GLA



6-8% ANNUAL POPULATION GROWTH with main trade area forecast to double by 2031 **l⊚**⊸⊚J 950 CAR PARKS

(750 undercover)

RETAIL SPEND by 2032



FRESH FOOD 1,750m² fresh food market hall precinct



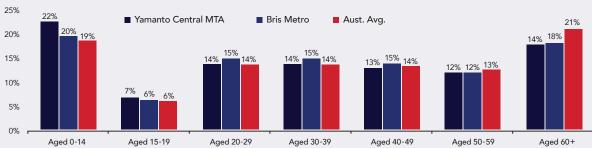
54,000+ UNDER SERVICED CONSUMERS in the main trade area

WHERE IS YAMANTO CENTRAL?

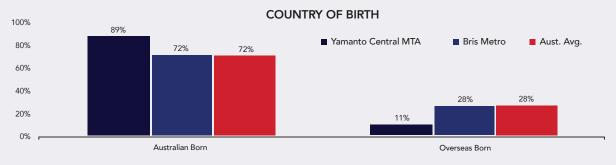


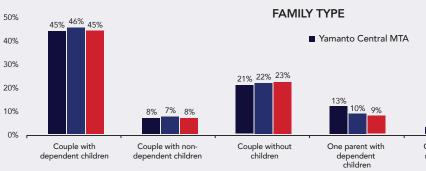
Yamanto Central is a next-generation sub-regional shopping centre situated in a fast growing region. A celebration of local independent and national retailers, Yamanto Central is 35km from inner-city Brisbane, and 5km south of the Ipswich CBD. It is phase 1 of the planned 22.5ha Yamanto Town Centre. The nearby Amberley RAAF Base has 7,000+ service personnel which contributes to the significantly higher median household income when compared to the wider lpswich area.

KEY DEMOGRAPHICS



AGE DISTRIBUTION









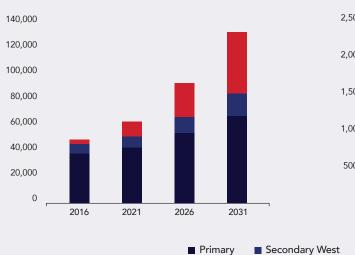


Source: ABS Census or Population & Housing, 2016; MacroPlan Dimasi

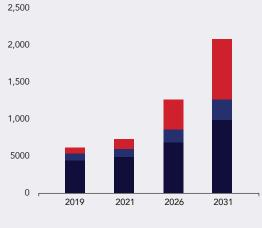
MEDIAN HOUSEHOLD INCOME 3KM RADIU BRISBANE CBD 35KM 🗖 🌒 3KM RADIUS REDBANK BRASSALL BOOVAL WALLOON RIVERLINK SHOPPING CENTRE BOOVAL FAIR REDBANK PLAZA . MEDIAN WEEKLY MEDIAN WEEKLY HOUSEHOLD INCOME \$1,134 HOUSEHOLD IN MEDIAN WEEKLY HOUSEHOLD INCOME \$1,191 RAAF AMBERLEY BASE \$1,133 COLLINGWOOD GOODNA PARK THAGOONA ONE MILE AMBERLEY SPRINGFIELD Yamanto Central BOOVAL CHURCHILL FAIR REDBANK PLAINS **JEEBROPH LY** YAMANTO BROOKWATER SWANBANK RIPLEY 3KM MEDIAN WEEKLY HOUSEHOLD INCOME \$1,571 PURGA SPRINGFIELD LAKES WILLOWBANK DEEBING 38% **†** RIVERLINK 31% **†** REDBANK PLAZA HEIGHTS SPRING SOUTH MOUNTAIN RIPLEY RIPLEY VALLEY GOOLMAN

TRADE AREA GROWTH

TRADE AREA POPULATION GROWTH

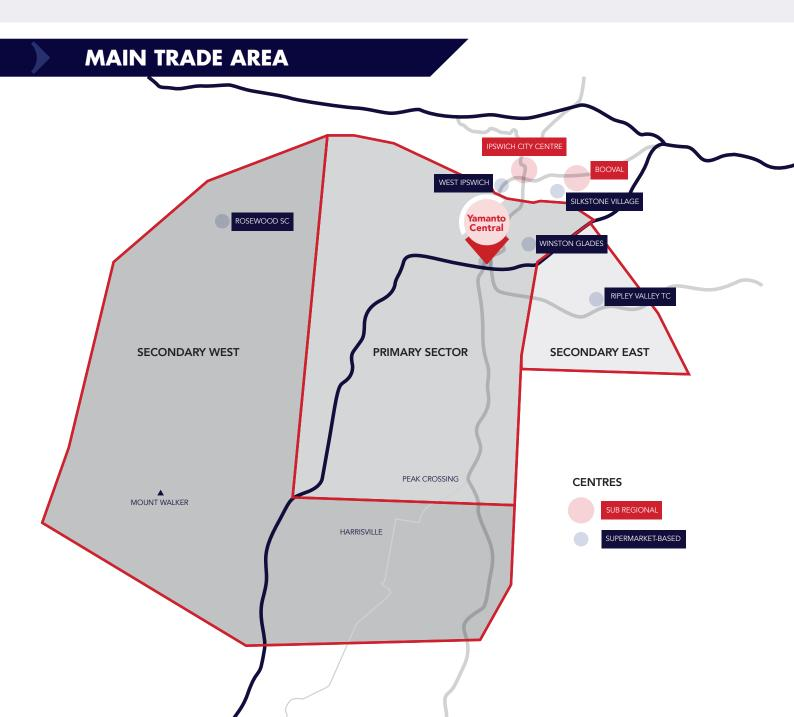


TRADE AREA RETAIL EXPENDITURE (\$ MILLION)



Primary

Secondary East



OUTDOOR DINING PRECINCT



OVERVIEW

Number of tenancies: 7 Tenancy size: 80-200m² Undercover dining space: 750m² Total size outdoor dining precinct: 1,200m²

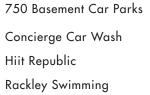


Yamanto Central's outdoor dining precinct will host up to seven restaurants and cafes, with additional external alfresco seating for approximately 300 diners.

The total area of the precinct will be 1,200m², encompassing an open air grassed space, including picnic spots, seating and a children's play area. "Our approach with the dining precinct was to foster a comfortable environment that invokes a backyard spirit; somewhere that can host the individual or family activities, amongst an eclectic mix of food offerings and spaces. It avoids pretension, but instead looks to provide a public space where one can genuinely relax and take ownership of their piece of turf under a tree".

Todd Crighton – Buchan Group





Lift Access to all levels

Travelator

BASEMENT

For all leasing enquiries, contact: Michael Haddrick | 0411 468 660 | michaelh@comac.com.au Stuart Cameron | 0408 316 911 | stuartc@comac.com.au

yamantocentral.com.au





Disclaimer: Yamanto Central Shopping Centre or agent gives no warranty as to the accuracy of the information provided in this brochure which is subject to change and does not accept any liability for any error or discrepancy in that information. Parties should make their own enquiries in relation to any information provided. While Yamanto Central Shopping Centre has prepared various plans and other information with respect to the Centre they do not constitute a promise or representation on the part of Yamanto Central Shopping Centre or the agent.